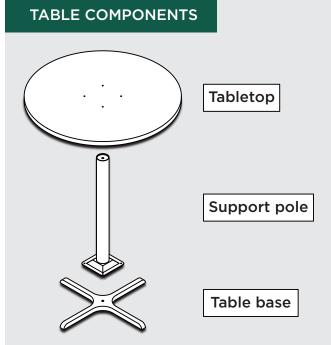
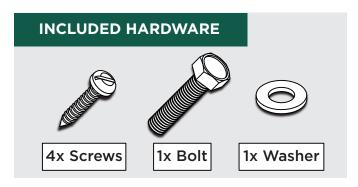
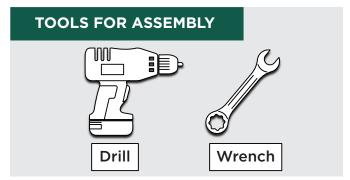


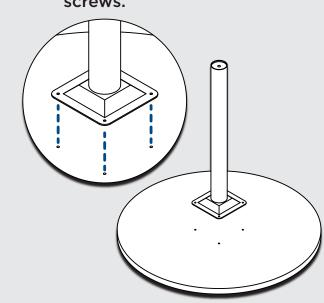
## **ASSEMBLY INSTRUCTIONS**



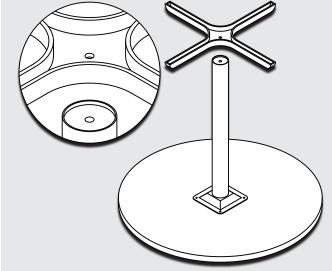




Install Table support pole to the pre-marked holes on the tabletop using the 4 included screws.



Install the table base to the table support pole using the included bolt and washer.



If your table came with two poles and bases then repeat steps 1 and 2. Once completed, turn your table over.

Congratulations, your table is now assembled and ready to be used!