
QuickLock

Portable Stage System

by Intellistage





QuickLock™



QuickLock

Portable Stage System

by Intellistage

Contents

Introduction	2
Limited 2 Year Warranty	2
Imperial Skus	3
Metric Skus	4
Meet the Components	5
Specifications and Features	6
Platform and Leg Assembly	7
Adjusting Leg Height	
Connecting Multiple Platforms	
Attaching Guardrails	
Connecting Multiple Guardrails	13
Attaching Chair Stops	14,15
Attaching Stairs	16,17

Introduction

Thank you for being a QuickLock Customer and welcome to the family.

We do one thing and do it well – build products that make your life easier. Crafting innovative, quality products is our calling and we take it seriously. Strong, lightweight and versatile, your QuickLock system is crafted out of the finest materials available and put through our grueling quality check before it ships out the door.

We thank you for your purchase and know that your QuickLock system will definitely steal the show! However, if you should require any assistance or service, you'll find that we take as much pride in supporting our products as we do in designing and building them.

About QuickLock

Perfect for schools, houses of worship, hotels and event organizers, QuickLock portable stage systems are the ultimate in portability and convenience. Consisting of modular, lightweight platforms and legs that can be combined to create customized stages in various heights and configurations. Easily assembled by a single person, each platform can bear weight up to 153 lbs./sq. ft (750 kgs/sq. meter) When it's time to break down, you'll find that disassembly and storage are equally convenient. Learn more about QuickLock at www.quicklockstaging.com

Limited 2 Year Warranty

QuickLock warrants to the original owner of each new QuickLock product, for a period of 2 years from the date of purchase, (provided that is purchased at an Authorized QuickLock Dealer) that is free of defects in materials and workmanship and that each product meets or exceeds all factory published specifications. This warranty is void if the product has been tampered with or misused beyond reasonable wear, and shall not apply if the product has been physically damaged. Improper handling, set-up or use of this unit could cause it to fail which could lead to serious injury or death. Please be sure to read, understand and follow all operating instructions and weight load information in this manual before using this product. Do not allow children or untrained persons to use this product. There are no obligations of liability on the part of QuickLock for any personal injuries, death, consequential damage or any other indirect damages with respect to, loss of property, revenues, profit or costs of removals, installations or re-installations arising out of, or in connection with, the use or performance of a QuickLock product.

Imperial SKUS

Panels QLP3I* QLP3C QLP4I* QLP4C QLP4AL	Industrial finish 3 ft x 3 ft platforms with integrated platform to platform locking system - single pack Gray carpet finish 3 ft x 3 ft platforms with integrated platform to platform locking system - single pack Industrial finish 4 ft x 4 ft platforms with integrated platform to platform locking system - single pack Gray carpet finish 4 ft x 4 ft platforms with integrated platform to platform locking system - single pack Aluminium finish, water proof 4 ft x 4 ft platforms with integrated platform to platform locking system - single pack
Legs QITL1 QITL2 QL4TL1* QL4TL2* QL4TL2* QLFL8 QLFL16 QLFL24 QLFL24 QL4FL32 QL4FL16 QL4FL32 QLMFL8* QLMFL8* QLMFL16* QLMFL16* QLMFL16*	Telescopic leg adjustable from 16" to 24" - single pack Telescopic leg adjustable from 24" to 32" - single pack Telescopic leg adjustable from 24" to 32" - single pack Telescopic leg adjustable from 24" to 32" - four pack Fixed leg for 8" high stage - single pack Fixed leg for 16" high stage - single pack Fixed leg for 24" high stage - single pack Fixed leg for 32" high stage - single pack Fixed leg for 16" high stage - sour pack Fixed leg for 16" high stage - four pack Fixed leg for 32" high stage - four pack Fixed leg for 84" high stage - four pack Fixed leg for 8" high stage with casters - four pack no brakes Fixed leg for 8" high stage with casters - four pack with brakes Fixed leg for 16" high stage with casters - four pack no brakes Fixed leg for 16" high stage with casters - four pack no brakes Fixed leg for 16" high stage with casters - four pack with brakes
Stairs QLSTAIR1L QLSTAIR1* QLSTAIR2* QLSTAIR3*	Fixed stair system for 16" high stages - consists of 1 step at 8", with wheels. No handrails Fixed stair system for 16" high stages - consists of 1 step at 8" high, handrails and wheels Fixed stair system for 24" high stages - consists of 2 steps at 8", 16" high, handrails and wheels Fixed Stair System for 32" high stages - consists of 3 steps at 8", 16", 24" high, handrails and wheels
Quicklock Dual H QLSTAIR1624 QLSTAIR2432 AQLE*	ieight Stair Kits Dual height stair kit for 16" or 24" adjustable stage Dual height stair kit for 24" or 32" adjustable stage 4' QuickLock universal Stairs Adapter for Stairs installation on QuickLock stage
Guardrails QLGRD3* QLGRD4*	Guardrails for 3x3 platform with clamp and mounting hardware - dual pack Guardrails for 4x4 platform with clamp and mounting hardware - dual pack
Transportation TCART*	Platform cart - Transports up to 7 platforms - Fits through standard doors
Skirts QLSCLIP8* OLS8x8* QLS8X16* QLS8X24* QLS8X32*	8 pack of clips to attach skirts to platforms 8' wide 8" skirt - with clips 8' wide 16" skirt - with clips 8' wide 24" skirt - with clips 8' wide 32" skirt - with clips
Chair Stops	

QLCS2X4

QLCS8X4

Accessories
QLSLI*

Self-leveling platform insert - single
QL10SLI*
QLDAI*
Double assembly inserts - single
QL10DAI*
Double assembly inserts - ten pack
QLAI
Single assembly inserts - ten pack
QL10AI
Single assembly inserts - ten pack

QLGRCLAMP Set of guardrail mounting hardware - single pack QLGRCBD Mounting hardware for guardrails- dual pack

8" high, 4' long chair stop with mounting hardware -single pack

2" high, 4' long chair stop with mounting hardware -single pack

2

 $^{{}^{\}star}$ Only Skus shown with an * next to them $% {}^{\prime}$ are available in the US

QuickLock Portable Stage System www.quicklockstaging.com

Panels QLEP1I

Industrial finish 1m x 1m platform with integrated platform to platform locking system - single pack Gray carpet finish 1m x 1m platform with integrated platform to platform locking system - single pack

QLEP1C OLEP1AL Aluminium finish, water proof 1m x 1m platforms with integrated platform to platform locking system - single pack

QLEP1X2I Industrial finish 1m x 2m platform with integrated platform to platform locking system - single pack QLEP1X2C Gray carpet finish 1m x 2m platform with integrated platform to platform locking system - single pack

QLEP1X2AL Aluminium finish, water proof 1m x 2m platforms with integrated platform to platform locking system - single pack

Legs OLETL1 Telescopic leg adjustable from 40 to 60CM - single pack OLETL2 Telescopic leg adjustable from 60 to 80CM - single pack OLF4TI 1 Telescopic leg adjustable from 40 to 60CM - four pack OLF4TL2 Telescopic leg adjustable from 60 to 80CM - four pack OLFL20 Fixed Leg for 20cm high stage - single pack OLFL40 Fixed Leg for 40cm high stage - single pack

OLFL60 Fixed Leg for 60cm high stage - single pack QLFL80 Fixed Leg for 80cm high stage - single pack QL4FL40 Fixed Leg for 40cm high stage - four pack QL4FL60 Fixed Leg for 60cm high stage - four pack OL4FL80 Fixed Leg for 80cm high stage - four pack

QLMFL20 Fixed Leg for 20cm high stage with casters - four pack QLMFL20B Fixed Leg for 20cmh stage with casters - four pack with brakes QLMFL40 Fixed Leg for 40cm high stage with casters - four pack - no brakes QLMFL40B Fixed Leg for 40cm high stage with casters - four pack with brakes

Stairs

OLSTAIRE1L Fixed stair system for 40 cm high stages - consists of 1 step at 20cm with wheels. No handrails QLSTAIRE1 Fixed stair system for 40cm high stages - consists of 1 step at 20cm high, handrails and wheels QLSTAIRE2 Fixed stair system for 60cm high stages - consists of 2 steps at 20cm, 40cm high, handrails and wheels QLSTAIRE3 Fixed Stair System for 80cm high stages - consists of 3 steps at 20cm, 40cm, 60cm high, handrails and wheels

Quicklock Dual Height Stair Kits

QLSTAIR4060 Dual height stair kit for 40cm or 60cm adjustable stage OLSTAIR6080 Dual height stair kit for 60cm or 80cm adjustable stage

AOLE 1M QuickLock universal Stairs Adapter for Stairs installation on QuickLock stage

Guardrails

Guardrails for 1m x 1m platform with mounting hardware - dual pack OLGRS1 Guardrails for 1m x 1m platform with mounting hardware - single pack

Transportation

TCART Platform Cart - Transports up to 7 Platforms - Fits through Standard Doors

Skirts

OLSCLIP8 8 pack of clips to attach skirts to platforms OI 52X20 2m wide 20cm skirt - with clins OI 52X40 2m wide 40cm skirt - with clins OL \$2X60 2m wide 60cm skirt - with clins OLS2X80 2m wide 80cm skirt - with clips

Chair Stops

20cm high, 1m long chair stop with mounting hardware -single pack OLCS5X1 5cm high, 1m long chair stop with mounting hardware -single pack

Accessories

QLSLI Self-leveling platform insert - single OL10SLI Self-leveling platform insert - ten pack OL10DAI Double assembly inserts - ten pack OLDAL Double assembly inserts - single OLAI Single assembly inserts - single QL10AI Single assembly inserts - ten pack

OLGROLAMP Set of quardrail mounting hardware - single pack OLGRCBD Mounting hardware for QuickLock Guardrails- dual pack

Meet the Components:

Putting together your QuickLock system was designed to be simple enough for anyone to do. Consequently, the number of components you will encounter in the assembly process is limited. Nonetheless, let's take a moment for a little meet and greet...









A. Platforms

B. Legs

C. Self Levelling Panel Inserts

D. Guardrails











I. Chair stops

E. Guardrail Hardware

K. Stair Adapter

F. Guardrail Coupling Hardware

G. Double Assembly Inserts

Inserts

Assembly

A. Platforms Durable, modular stage surface supports up to 153 lbs./sq. ft. (750kg/

L. Hex Key

sq. meter).

B. Legs Support platforms - available in fixed and height adjustable versions.

C. Self Levelling Inserts Used to level panels when they are being connected.

D. Guardrails Guardrails are an optional add on to any stage. They add an additional measure of safety for performers.

E. Guardrail Mounting Hardware Attaches to stage platform with double assembly insert G and guardrails are placed into the hardware.

F. Guardrail Coupling Hardware Used to connect multiple guardrails together.

I. Chair Stops Chair stops are an optional add on to any stage. They prevent chairs from sliding off the stage.

J. Stairs Stairs are recommended to use with any stage that is being set-up higher than 8".

K. Stair Adapter Used to attach stairs to the stage platform.

L. Hex Key Used to secure and fasten different components of the stage system.

QuickLock Portable Stage System www.quicklockstaging.com

Specifications and Features:

Imperial

- · Light weight panels, super strong.
- Can be set-up on uneven ground.
- Set-up by one person with no extra tools.
- Available in 4' x 4' or 3' x 3' panel sizes.
- Feature height adjustable telescoping legs that adjust stage height from 16" up to 24" or 24" to 32"high or your choice of fixed legs 8", 16" 24" or 32" high
- Available in industrial, carpet or waterproof aluminium finish.
- Stairs, guardrails, skirts and transportation trolleys are available.

Weight rated at: (153 lbs /sq ft) 750 kg/sq. meter.

Metric

- · Light weight panels, super strong.
- · Can be set-up on uneven ground.
- Set-up by one person with no extra tools.
- Available in 1m x 1m and 1m x 2m panel sizes.
- Feature height adjustable telescoping legs that adjust stage height from 40cm to 60cm or 60cm to 80cm high or your choice of fixed legs 20cm, 40cm, 60cm or 80cm high.
- Available in industrial, carpet or waterproof aluminium finish.
- Stairs, guardrails, skirts and transportation trolleys are available.

Weight rated at: (153 lbs/sq ft) 750 kg/sq. meter.

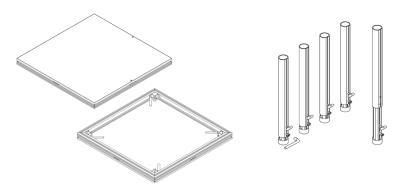
Important Safety Instructions: 1.) Read and follow all instructions 2.) Do not exceed the maximum weight capacity

instruction manual

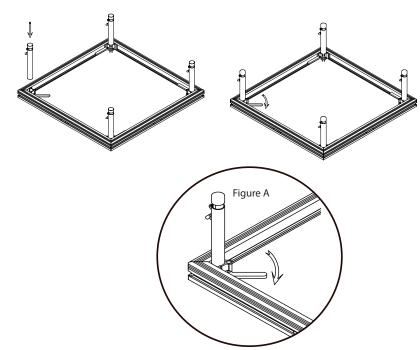
Before use, completely secure all fasteners as per

Platform and Leg Assembly

1. Unpack legs and platforms.



2. Place platforms upside down and place all 4 legs into sockets as shown.



Quick Lock Portable Stage System www.quicklockstaging.com

Adjusting leg Height

1. Adjust telescoping legs to the height you would like by extending them as shown in Figure B and secure them by tightening knob C by hand.

2. Repeat same procedure for all legs on all platforms that will be connected. If setting up stage on uneven terrain, please adjust legs accordingly to take account for the uneven ground. Place all assembled platforms on the ground upright and use a level to make sure that all of them are levelled properly.

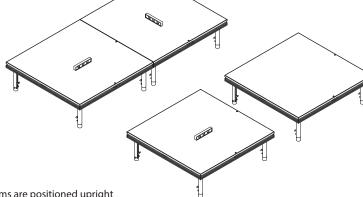


Figure C

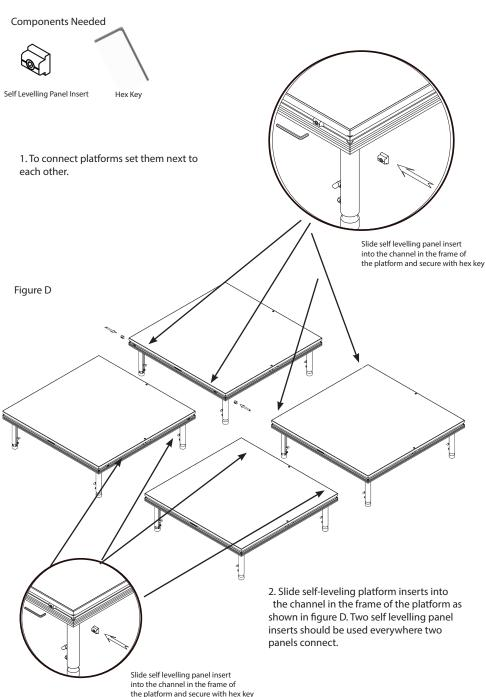
Figure B

3. Once all platforms are positioned upright and properly levelled. Place the hex key into hex key Lock D and tighten the lock with the hex key until leg is locked into place as shown in Figure C.

4. Repeat this procedure for all the legs on all platforms and make sure hex key lock D and knob C are both securely tightened.



Connecting Multiple Platforms

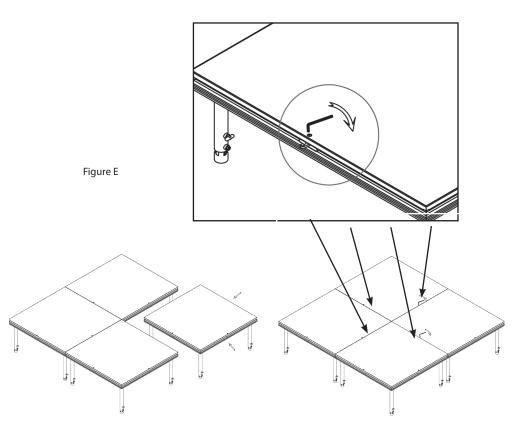


9

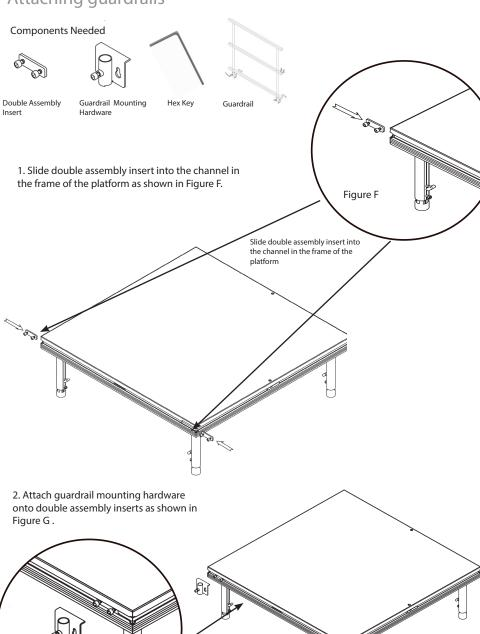
Quick Lock Portable Stage System

Connecting Multiple Platforms

3. Place platforms together and connect them by using hex key as shown in Figure E anywhere two platforms meet. Please make sure the locks engage fully.



Attaching guardrails



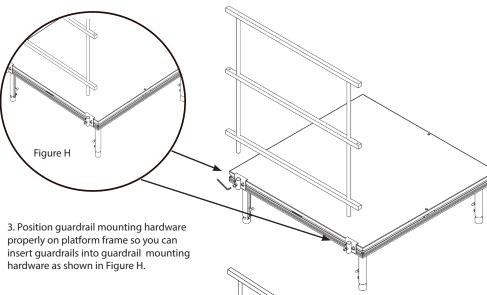
11

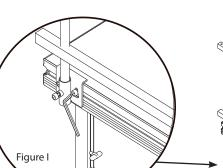
10

Figure G

Quick Lock Portable Stage System

Attaching guardrails





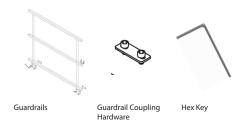
4. Insert guardrails into guardrail mounting hardware. Lock guardrail mounting hardware to platform using hex key as shown in Figure I.

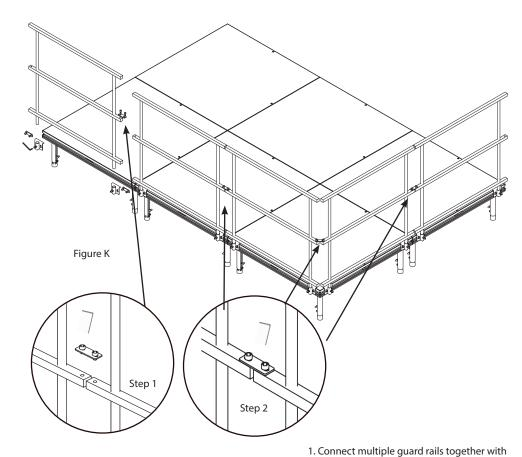
5. Lock guardrails into guardrail mounting hardware using hex key as shown in Figure J. Repeat for all remaining guardrails.

Figure J



Components Needed



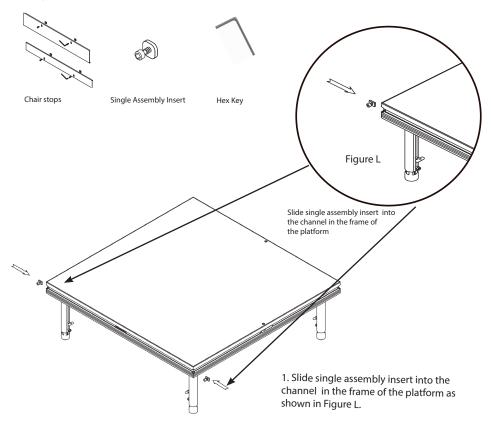


coupling hardware as shown in Step 1 and 2 in Figure K and tighten with hex key.

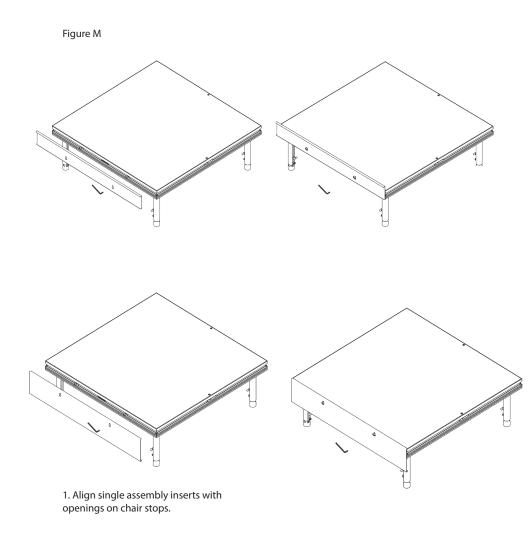
Quick Lock Portable Stage System www.quicklockstaging.com

Attaching Chair Stops

Components Needed



Attaching Chair Stops



2. Attach chair stops to the single assembly inserts and tighten in place using hex key as shown in Figure M.

14 15

Quick Lock Portable Stage System www.quicklockstaging.com

Attaching Stairs

Components Needed







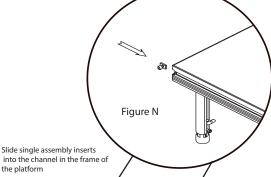


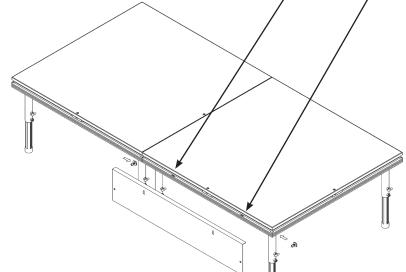
Hex Key

Single Assembly Insert

Stair Adapter

1. Slide single assembly inserts into the channel in the frame of the platform as shown in Figure N.



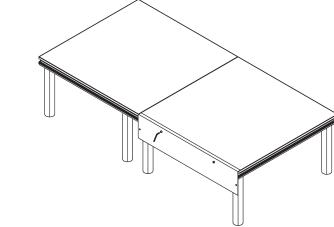


the platform

Attaching Stairs

2. Align single assembly inserts with opening on stair adapter, attach stair adaptor to single assembly inserts on platform and fasten using hex key as shown in figure O.

Figure O



3. Attach stairs to stair adapter with hardware and tighten in place using hex key as shown in figure P.

Figure P

